NONCOAL CONTRACTOR MINING FACTS-2008

An independent contractor is defined by the Mine Safety and Health Administration (MSHA) as "any person, partnership, corporation, subsidiary of a corporation, firm, association or other organization that contracts to perform services or construction at a mine." Contractors that perform specific types of work are required to report the number of employees who work at coal mines and noncoal mines.

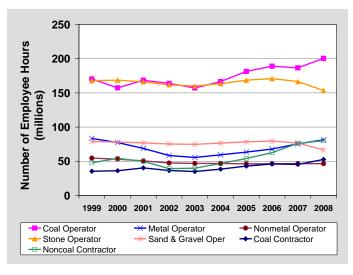
Companies

In 2008, a total of 6,128 independent contracting companies reported employment at noncoal mines, or 63.9% of all independent contracting companies.

Employees

A total of 75,451 employees,¹ corresponding to 40,086 full-time equivalent $(FTE)^2$ employees, were reported by noncoal contractors.

- Within the mining sectors,³ noncoal contractor employees comprised 11.8% of all employee hours reported to MSHA.
- Noncoal contractor employee hours were reported for both underground (5.0%) and surface (95.0%) work locations.⁴

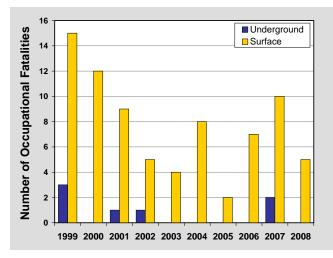


Fatalities

Five occupational fatalities occurred among noncoal contractor employees in 2008, accounting for 29.4% of all fatalities attributed to independent contractors.

• The noncoal contractor fatality rate for all work locations was 13.2 [95% confidence interval (CI): 4.3, 30.8] fatalities per 100,000 FTE employees.

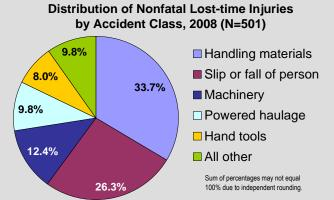
DEPARTMENT OF HEALTH AND HUMAN SERVICES Centers for Disease Control and Prevention National Institute for Occupational Safety and Health March 2011



Nonfatal Lost-time Injuries

There were 501 nonfatal lost-time injuries among noncoal contractor employees (38 at underground and 463 at surface work locations) with an overall rate of 1.3 [CI: 1.2, 1.4] injuries per 100 FTE employees. These injuries resulted in 20,902 days lost from work.⁵

- The underground nonfatal lost-time injury rate for noncoal contractor employees was 1.9 [CI: 1.3, 2.6], while the surface rate was 1.3 [CI: 1.2, 1.4] per 100 FTE workers.
- The most frequent classification of nonfatal lost-time injuries reported for noncoal contractor employees involved handling materials (n=169; 33.7%), followed by slip or fall of person (n=132; 26.3%).
- Sprains and strains were the most frequently reported nature of injury (n=161; 32.1%).
- In 2008, the most frequently reported body parts injured were the fingers (n=93; 18.6%; 3,683 days lost from work) and the back (n=71; 14.2%; 2,868 days lost from work).



Note: "Fall of ground" includes MSHA's Accident/Injury/Illness class for fall of face, rib, pillar, side, or highwall; fall of roof, back, or brow; and machinery cases when the source of injury was caving rock, coal, ore, or waste.







Mine and Employment Characteristics, 2008

Commodity and	Number of I	Mining Op	erations	Numbe	r of Employ	yees ¹	Number of FTE Employees ²			
Type of Employer	Underground	ground Surface Total		Underground	Surface	Total	Underground	Surface Total		
Coal Operator	665	1,464	2,129	40,370	49,685	90,055	45,866	54,312	100,178	
Metal Operator	105	188	293	5,844	33,282	39,126	5,842	34,840	40,682	
Nonmetal Operator	44	676	720	2,579	20,454	23,033	2,725	20,534	23,260	
Stone Operator	111	4,522	4,633	1,875	77,100	78,975	2,029	74,720	76,749	
Sand and Gravel Operator	NA	7,132	7,132	NA	42,307	42,307	NA	33,343	33,343	
Operator Total	925	13,982	14,907	50,668	222,828	273,496	56,462	217,750	274,212	
	Number	of Compa	anies							
Coal Contractor	NA	NA	3,467	6,262	37,510	43,772	4,105	22,216	26,321	
Noncoal Contractor	NA	NA	6,128	2,992	72,459	75,451	1,998	38,088	40,086	
Contractor Total	NA	NA	9,595	9,254	109,969	119,223	6,103	60,304	66,407	
TOTAL				59,922	332,797	392,719	62,565	278,054	340,620	

Mining Occupational Fatalities and Injuries, 2008

-													
	Occupational Fatalities (per 100,000 FTE employees)						Nonfatal Lost-time Injuries (per 100 FTE employees)						
Commodity and Type of Employer	Underground		Surface		Total		Underground		Surface		Total		
	No.	Rate	No.	Rate	No.	Rate	No.	Rate	No.	Rate	No.	Rate	
Coal Operator	12	26.2	6	11.9	18	18.7	2,103	4.6	768	1.5	2,871	3.0	
Metal Operator	3	NC	2	NC	5	13.8	163	2.8	649	2.1	812	2.2	
Nonmetal Operator	1	NC	1	NC	2	NC	95	3.5	412	2.4	507	2.5	
Stone Operator	1	NC	6	9.4	7	10.6	33	1.6	1,593	2.5	1,626	2.5	
Sand and Gravel Operator	NA	NA	3	NC	3	NC	NA	NA	550	1.9	550	1.9	
Operator Total	17	30.1	18	9.4	35	14.2	2,394	4.2	3,972	2.1	6,366	2.6	
Coal Contractor	3	NC	9	43.4	12	48.3	168	4.1	313	1.5	481	1.9	
Noncoal Contractor	0	NC	5	13.9	5	13.2	38	1.9	463	1.3	501	1.3	
Contractor Total	3	NC	14	24.7	17	27.1	206	3.4	776	1.4	982	1.6	
TOTAL	20	32.0	32	12.9	52	16.8	2,600	4.2	4,748	1.9	7,348	2.4	

NA Not applicable. NC Not calculated when N is less than 5. 95% CI for rates reported on reverse side. Totals may not sum due to independent rounding.

Data source: Publicly released employment and accident/injury/illness data collected by MSHA under 30 CFR 50.

Notes: All analyses of accident data exclude office employees. Occupational fatalities exclude all cases under 17 years of age. Further statistical methodology is available on the NIOSH Internet [<u>http://www.cdc.gov/niosh/mining/statistics/method.htm</u>]. Caution should be used when interpreting rates based on a small number of events.

¹Average number of employees working at individual mines during calendar quarters of active operations (includes office workers). ²Full-time equivalent employees computed using reported employee hours (2,000 hours = 1 FTE).

³Mining sectors include coal operators, metal operators, nonmetal operators, stone operators, sand and gravel operators, coal contractors, and noncoal contractors.

⁴Surface work locations include surface operations at underground mines, surface operations (strip or open pit), dredge, other surface operations, independent shops and yards, and mills or preparation plants.

⁵Includes actual days away from work and/or days of restricted work activity. For permanently disabling injuries only, statutory days charged by MSHA were used if they exceeded the total lost workdays.

To receive documents or other information about occupational safety and health topics, contact NIOSH at

Telephone: 1–800–CDC–INFO (1–800–232–4636) TTY: 1–888–232–6348 E-mail: <u>cdcinfo@cdc.gov</u> or visit the NIOSH Web site at <u>www.cdc.gov/niosh</u>.

DHHS (NIOSH) Publication No. 2011–169

SAFER • HEALTHIER • PEOPLE™