

COAL OPERATOR MINING FACTS – 2005

Mining Operations

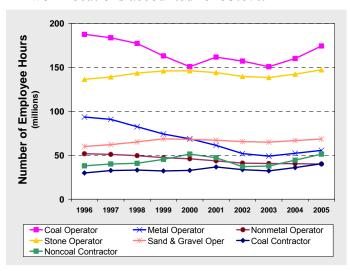
In 2005, a total of 2,063 coal mining operations reported employment to the Mine S afety and Health Administration (MSHA). Coal m ines com prised 14.1% of all mining operations.

- Bituminous m ines comprised 92.6% (n=1,911) and anthracite m ines 7.4% (n=152) of coa mining operations.
- Approximately 70% of all coal mines were located in three states: Ken tucky (28.0%), W est Virginia (21.8%), and Pennsylvania (20.6%).

Employees

A total of 78,281 employees, ¹ corresponding to 87,184 full-time equivalent (FTE) ² employees, were reported by coal mine operators to MSHA.

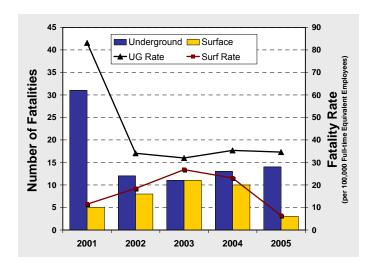
- Within the m ining sectors, ³ coal operators comprised 30.2% of all employee hours reported.
- Underground work locations accounted for 46.4% of c oal em ployee hours, while surface work locations accounted for 53.6%.⁴



Fatalities

Seventeen (17) occupati onal f atalities o ccurred among coal operator employees in 2005, compared to 23 in 2004.

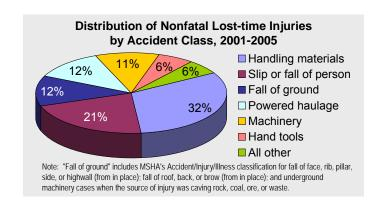
- Fatalities am ong coal operator em ployees accounted for 29.8% of all mining fatalities.
- The coal operator fatality rate was 19.5 fatalities per 100,000 FTE e mployees. The underground fatality rate was 34.6 (n=14) compared to a rate of 6.4 (n=3) for surface work locations.



Nonfatal Lost-time Injuries

There were 3,062 nonfatal lost-time injuries (2,234 at underground and 828 at surface work locations) among coal operator employees occurring at a rate of 3.5 injuries per 100 FTE employees. These injuries resulted in 197,867 days lost ⁵ from work, comprising nearly 43.0% of days lost across all mining sectors.

- The underground nonfatal lo st-time injury rate was greater than the surface injury rate (5.5 vs. 1.8 per 100 FTE workers).
- The most frequent classification of nonfatal lost-time injuries f or coal opera tor em ployees involved handling materials (n=886; 28.9%).
- Sprains and str ains we re the most f requently reported nature of injury (n=1,323; 43.2%).
- The back was the most frequently reported part of the body injured (n=602; 19.7%) and accounted for 39,918 days lost from work.







Mining Characteristics, 2005

Commodity and Type of Employer	No. of Mines	No. of Companies	No. of Employees ¹	No. of FTE Employees ²	Fatality Rate	Nonfatal Lost-time Injury Rate
Coal Operator	2,063		78,281	87,184	19.5	3.5
Metal Operator	263		26,442	27,773	18.0	2.4
Nonmetal Operator	739		19,678	20,014	20.0	2.5
Stone Operator	4,490		69,759	73,650	20.4	3.1
Sand and Gravel Operator	7,111		37,705	34,258	26.3	2.5
Operator Total	14,666		231,865	242,879	20.6	3.0
Coal Contractor		2,503	32,639	20,136	24.8	2.7
Noncoal Contractor		4,297	46,623	25,590	7.8	1.6
Contractor Total		6,800	79,262	45,726	15.3	2.1
TOTAL			311,127	288,605	19.8	2.9

Fatality rates were computed per 100,000 FTE employees. Nonfatal lost-time injury rates were computed per 100 FTE employees.

Data source: Publicly released files of employment and accident/injury/illness data collected by MSHA under 30 CFR 50.

Notes: All analyses exclude office employees, except for the total number of mining operations. Analyses of fatalities exclude all individuals under 17 years of age and all individuals who were not classified as employees of a mining operator or mining contractor. Further statistical methodology is available on the NIOSH Internet [http://www.cdc.gov/niosh/mining/statistics/method.htm].

¹Number of employees is the average number of persons working at individual establishments during calendar quarters of active operations.

To receive NIOSH documents or for more information about occupational safety and health topics, contact NIOSH at **1–800–CDC–INFO** (1–800–232–4636)

1-888-232-6348 (TTY) e-mail: cdcinfo@cdc.gov

or visit the NIOSH Web site at http://www.cdc.gov/niosh

DHHS (NIOSH) Publication No. 2008-150

SAFER • HEALTHIER • PEOPLE™

 $^{^{2}}$ Full-time equivalent employees were computed using reported employee hours (2,000 hours = 1 FTE).

³Mining sectors: coal operators, metal operators, nonmetal operators, stone operators, sand and gravel operators, coal contractors, and no neoal contractors.

⁴Surface work locations include surface operations at underground mines (surface shops and yards, tipple physically located at the mine site), surface operations (strip or open pit mines including associated shops and yards), auger mining operations, culm banks (reworking of mine dumps or refuse pile), dredge (mining operations conducted from a platform floating on water), independent shops and yards not associated with a specific mine, and mill or preparation plant.

⁵Includes actual days away from work and/or days of restricted work activity. For permanently disabling injuries only, statutory days charged by MSHA were used if they exceeded the total lost workdays.