



# NORTH-SOUTH COLLABORATION ON INJURY PREVENTION AND CONTROL

# **SURVEY**

Diego E Zavala, PhD

Ponce School of Medicine and Health Sciences, Ponce, Puerto Rico

#### **ACKNOWLEDEGMENTS**

- •Andrew D. Pinto, M.D., Dalla Lana School of Public Health, University of Toronto, Canada and St. Michael's Hospital, Toronto, Canada
- •Ime John, M.D., International Physicians for the Prevention of Nuclear War
- •Robert Mtonga, M.D., International Physicians for the Prevention of Nuclear War
- •Maria Valenti, International Physicians for the Prevention of Nuclear War
- •Emperatriz Crespin, M.D., Deutsche Gesellschaft für Technische Zusammenarbeit (GTZ) El Salvador

#### Background

From October 2009 joint GBD-ICE meeting in Boston:

- Develop a North-South ICE collaboration proposal
- Particular interest in 'North'-'South' collaboration efforts.

Need first to gain an understanding of the degree of collaboration between individuals and/or institutions on injury prevention and control around the world, especially between those operating in the Global North and Global South.

Develop internet-based survey

- Joint effort
  - In collaboration with IPPNW small arms campaign "Aiming for Prevention"
  - Interested in violent injury prevention
  - Developed and tested e-questionnaire
  - Feedback from selected ICE members

- Methods
  - Online survey, in both English and Spanish
  - Research ethics approval: Ponce Medical School and Health Sciences, Puerto Rico
  - 30 questions covering:
    - Demographics
    - Topic of research or advocacy
    - Experiences of working with a colleague in the North or South
    - Perspectives on benefits and challenges of collaboration

Methods (continued)

- Participants were identified through existing advocacy and research networks, including IPPNW, Violence Prevention Alliance and ICE, enewsletters, etc.
- Further participants were identified through a 'snowball' technique.

SURVEY IMPLEMENTATION

#### Definitions

- The definition of "Global North" and "Global South" was based on the latest classification of the United Nations' Human Development Index (HDI).
  - "Global North": Countries with very high and high HDI
  - "Global South": Countries with medium and low HDI

#### Definitions

- The definition of "Global North" and "Global South" was based on the latest classification of the United Nations' Human Development Index (HDI).
  - "Global North": Countries with very high and high HDI
  - "Global South": Countries with medium and low HDI

Andorra Brunei	Argentina	Australia Cayman	Austria	Bahrain	Belgium	Brazil
Darussalam	Canada	Islands	Chile	China	Denmark	Finland
France	Germany	Greece	Greenland	Hong Kong SAR, China		Ireland
Israel	Italy	Japan	Korea, Rep.	Kuwait	Liechtenstein	Luxembourg
Monaco	Netherlands	New Zealand	Norway	Oman	Portugal	Puerto Rico
Qatar	Russian Federation	San Marino	Saudi Arabia	Singapore	Spain	Sweden
Switzerland	Turkey	United Arab Emirates	United Kingdom	United States	Uruguay	

Afghanistan; Albania; Angola; Antiqua and Barbuda; Armenia; Azerbaijan; Algeria; American Samoa; Aruba; Bahamas; Barbados; Bangladesh; Belarus; Belize; Benin; Bermuda; Bhutan; Bolivia; Bosnia Herzegovina; Botswana; Bulgaria; Burkina Faso; Burundi; Cambodia; Cameroon; Cape Verde; Central African Republic; Chad; Channel Islands; Colombia; Comoros; Congo; Dem. Rep Congo; Rep. Côte d'Ivoire; Costa Rica; Croatia; Cuba; Cyprus; Czech; Republic Dominica Dominican; Rep. Djibouti; Ecuador; Egypt; Arab Rep.; El Salvador; Equatorial Guinea; Eritrea; Estonia; Ethiopia; Faeroe Islands; Gambia; Fiji; French Polynesia; Gabon; Georgia; Ghana; Grenada; Guam; Guatemala; Guinea; Guinea-Bisau; Guyana; Haiti; Honduras; Hungary; India; Indonesia; Iran; Islamic Rep.; Iraq; Isle of Man; Jamaica; Jordan; Kazakhstan; Kenya; Kiribati; Korea; Dem Rep Kosovo; Kyrgyz; Republic; Lao PDR; Latvia; Lebanon; Lesotho; Liberia; Libya; Lithuania; Madagascar; Malawi; Malaysia; Maldives; Mali; Malta; Marshall Islands; Mauritania; Mauritius; Macao SAR, China;

```
Macedonia, FYR; Mayotte; Mexico; Micronesia Federal States; Moldova; Mongolia;
Morocco; Mozambique; Myanmar; Namibia; Nepal; Netherlands Antilles;
New Caledonia; Nicaragua; Niger; Nigeria; Northern Mariana Islands; Pakistan;
Papua New Guinea; Palau; Panama; Paraguay; Peru; Philippines; Poland;
Romania; Rwanda; St. Kitts and Nevis; St. Lucia; St Vincent / Grenadines; Samoa;
São Tomé Principe; Senegal; Serbia; Seychelles; Sierra Leone; Slovak Republic;
Slovenia; Solomon Islands; Somalia; South Africa; Sri Lanka; Sudan; Suriname;
Swaziland; Syrian Arab Republic; Tajikistan; Tanzania; Thailand; Timor-Leste;
Trinidad & Tobago; Togo; Tonga; Tunisia; Turkmenistan; Uganda; Ukraine;
Uzbekistan; Vanuatu; Venezuela RB; Vietnam; W. Bank and Gaza; Yemen;
Rep. Zambia; Zimbabwe
```

# What is collaboration?

Ad hoc Fluid Limited Short term Structured Stable Ample Long term

#### Networking

Contact between organizations

What do you do? What do I do?

Exchange of information.

#### Coordination

between organizations

What we coordinate? Exchange of information AND modification of activities for a common good.

#### Cooperation

between organizations

What we share?
Exchange of
information,
modification of
activities, AND
sharing of
resources for
mutual benefit and
common good.

#### Collaboration

between organizations

What do we do?
Exchange of
information,
modification of
activities, share
resources AND
improve capacity for
mutual benefit and
common good.

### Survey Results

Language	Hits	Completed	% completed
English	117	45	38.5%
Spanish	51	17	33.3%
Total	168	62	36.9%

COMPLETED RESPONSES

Español N=17



English N=45



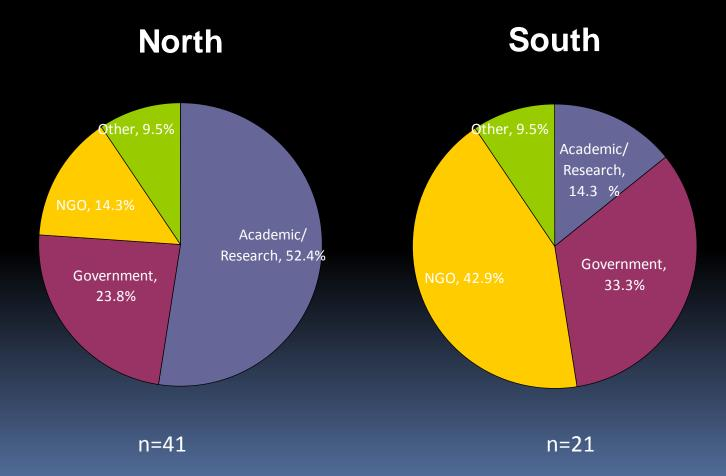
COMPLETED RESPONSES

Español/ English N=62

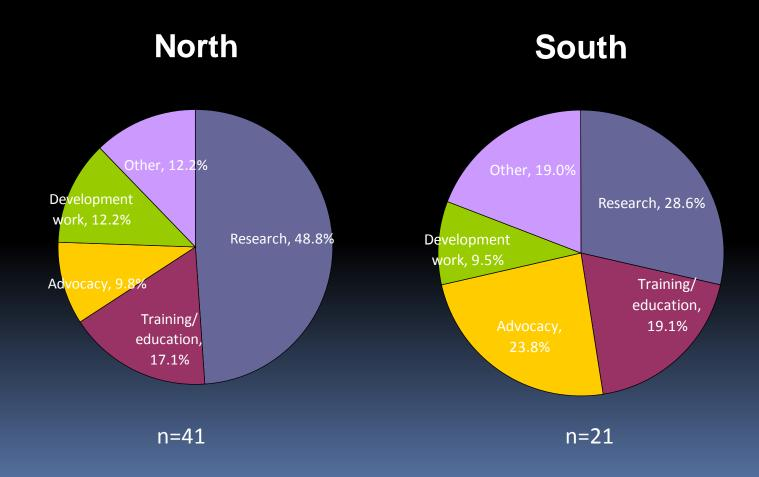




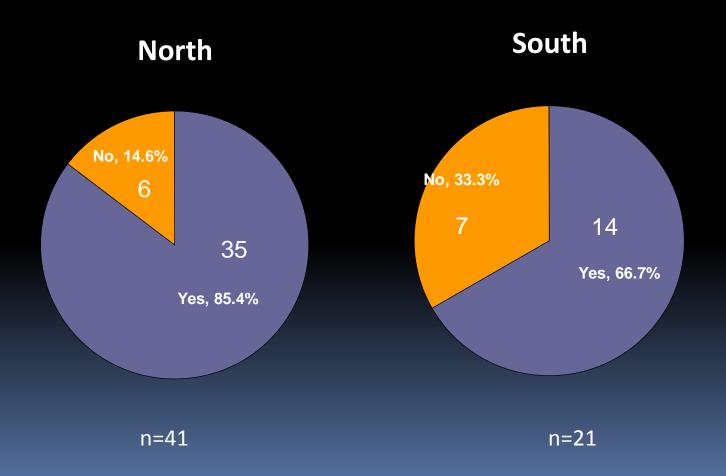
#### **INSTITUTIONS**



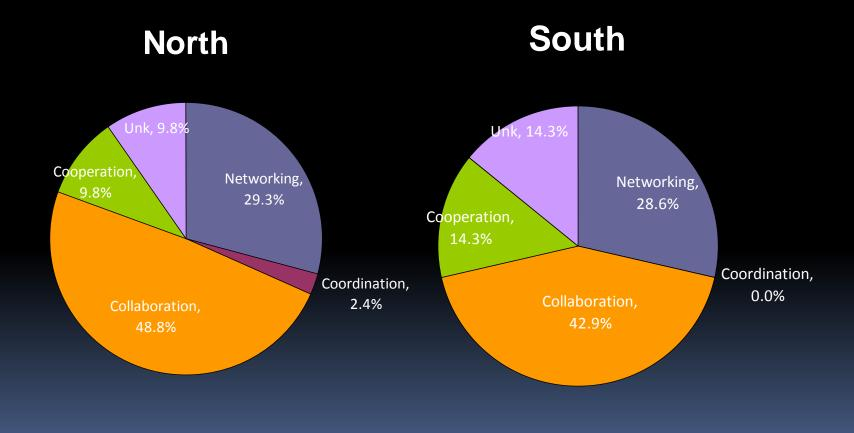
#### **AREA OF WORK**



#### **COLLABORATION EXPERIENCE**



#### LEVEL OF COLLABORATION



n = 14

n = 35

Globally 6



Length of project - Ongoing

North South Total  <2 years 6 4 10 19.4% 28.6% 22.2% 2-5 years 8 7 15 25.8% 50.0% 33.3% 6-9 years 4 0 4 12.9% - 8.9% 10+ years 6 2 8 19.4% 14.3% 17.8% Not stated 7 1 8 22.6% 7.1% 17.8% Total 31 14 45 100% 100% 100%				
19.4% 28.6% 22.2% 2-5 years		North	South	Total
19.4% 28.6% 22.2% 2-5 years	<b>43 4000</b>		4	10
25.8% 50.0% 33.3% 6-9 years	kz years			
6-9 years	2-5 years			
12.9% - 8.9%  10+ years 6 2 8 19.4% 14.3% 17.8%  Not stated 7 1 8 22.6% 7.1% 17.8%  Total 31 14 45		25.8%	50.0%	33.3%
10+ years 6 2 8 19.4% 14.3% 17.8% Not stated 7 1 8 22.6% 7.1% 17.8% Total 31 14 45	6-9 years		0	
19.4%       14.3%       17.8%         Not stated       7       1       8         22.6%       7.1%       17.8%         Total       31       14       45		12.9%	_	8.9%
Not stated 7 1 8 22.6% 7.1% 17.8% Total 31 14 45	10+ years	6	2	8
22.6% 7.1% 17.8% Total 31 14 45		19.4%	14.3%	17.8%
Total 31 14 45	Not stated	7	1	8
		22.6%	7.1%	17.8%
100% 100% 100%	Total	31	14	45
		100%	100%	100%

#### Area of Collaboration Work

Type of injury	NORTH (n=35)	SOUTH (n=14)	ALL (n=49)
All injuries	8.6%	14.3%	10.2%
Intentional injuries	42.9%	21.4%	36.7%
IPV	48.6%	50.0%	49.0%
Family violence	40.0%	35.7%	38.8%
Sexual violence	2.9%	0.0%	2.0%
Community violence	37.1%	21.4%	32.7%
Collective violence	28.6%	28.6%	28.6%
Firearms injuries	5.7%	21.4%	10.2%

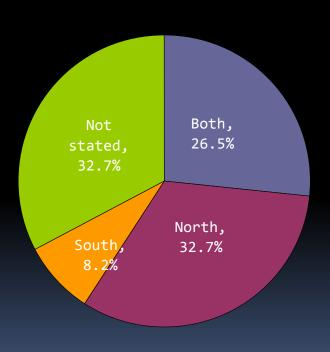
# Length of Collaboration

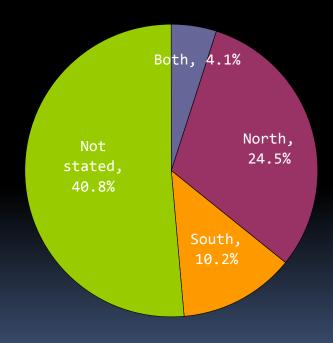
#### Area of Collaboration Work

Type of injury	NORTH	SOUTH	ALL
Self-directed	22.9%	14.3%	20.4%
Non-intentional general	37.1%	28.6%	34.7%
RTI	28.6%	42.9%	32.7%
Burns	20.0%	21.4%	20.4%
Drowning	17.1%	14.3%	16.3%
Falls	20.0%	14.3%	18.4%
Poisoning	11.4%	14.3%	12.2%
Other	11.4%	0.0%	8.2%

Initiated by:

Who made decisions:





#### Major benefits

Major benefits	
Technical assistance/ capacity building	9 (18.4%)
Generating knowledge	6 (12.2%)
Establishing/strengthening ties	5 (10.2%)
Compatibility of information	4 (8.2%)

#### Challenges

Issues	North	South	Total
Communication probl.	34.3%	21.4%	30.6%
Organizational issues	22.9%	21.4%	22.4%
Cultural differences	20.0%	14.3%	18.4%
Completion of goals	14.3%	28.6%	18.4%
Financial issues	14.3%	21.4%	16.3%
Resource disparities	11.4%	21.4%	14.3%
Accountability	5.7%	14.3%	8.2%
Competency issues	5.7%	7.1%	6.1%
Other	11.4%	0.0%	10.2%

#### LIMITATIONS

 Study limited by a small sample size and a low completion rate.

 Bias towards recruiting English and Spanish speaking academics/researchers who were already linked to an international network.

#### **CONCLUSIONS**

- 54% of respondents have ongoing projects initiated 5 years ago or less. Most frequent area of work are IPV and non-intentional injuries in general, followed closely by RTI.
- Could not determine who initiated or made decisions in joint projects.
- Major benefit of collaboration identified by both partners is technical assistance and/or capacity building.
- Most frequent obstacle identified by partners in the North is <u>poor</u> <u>communication</u> while partners in the South identified <u>difficulties in</u> <u>the completion of goals</u>.

#### **CONCLUSIONS**

- Majority of respondents (47%) had the highest level of collaboration which implies going beyond the first three levels of collaboration.
- By definition this level of cooperation implies work is being done to enhance the capacity of recipient organizations, for mutual benefit, and to achieve a common purpose.
- It also suggests that members of collaborative efforts view each other as partners and are willing to share risks, resources, responsibilities, and rewards.

#### **NEXT STEPS**

- Based on preliminary discussions on the GBD work in Africa in the last two days, we would like to follow up with a proposal to develop a South-North ICE project that aims for the highest level of collaboration.
- One proposal may be to focus on primary data collection, such as mortuary data in a selected number of countries in Africa following the pilot work already done and possibly elsewhere.