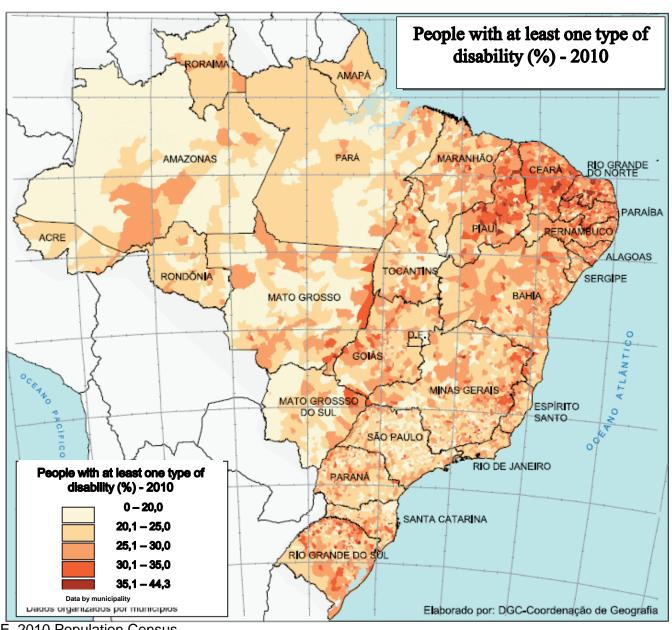


Disability results from the 2010 Brazilian Population Census

Andréa Borges
Population Census Committee
IBGE, Brazil

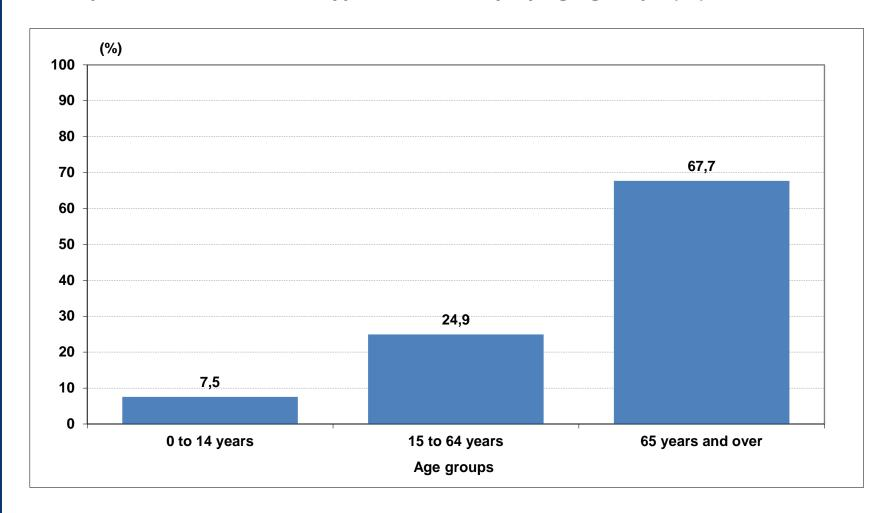
12th Meeting of the Washington Group Bangkok, Thailand October 23-25, 2012





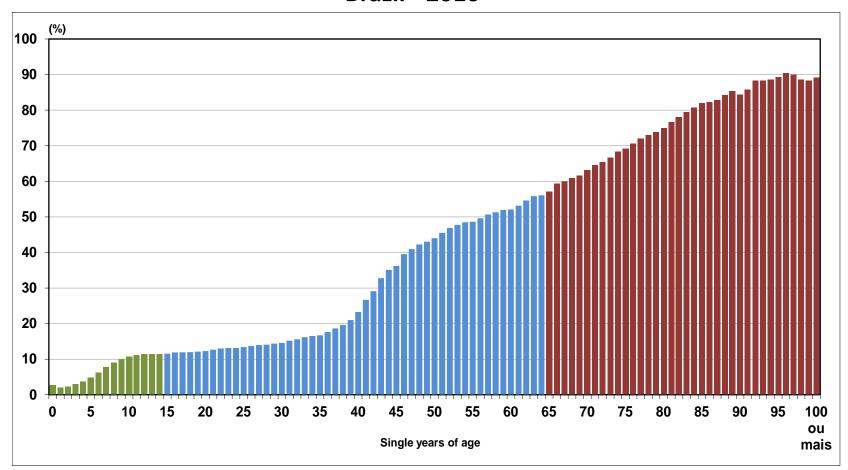


People with at least one type of disability by age groups (%) - Brazil - 2010



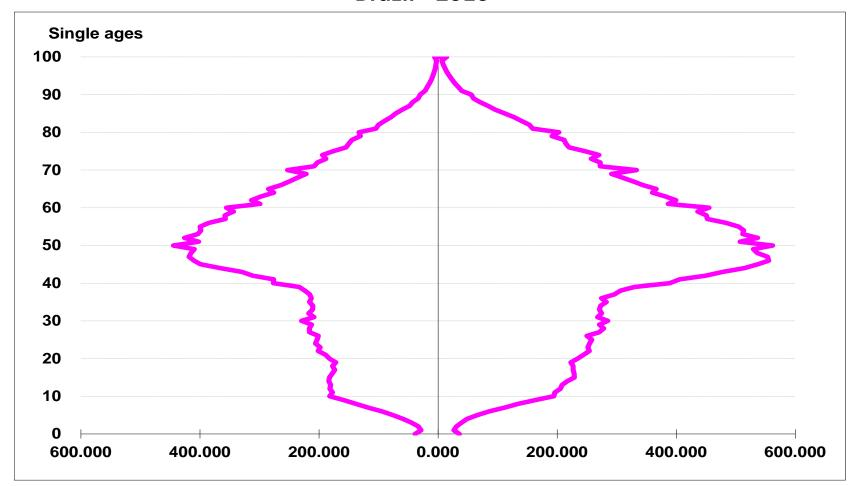


People with at least one type of disability by single years of age (%) Brazil - 2010





Age and sex structure of people with at least one type of disability Brazil - 2010



Population by sex, age groups and type of disability



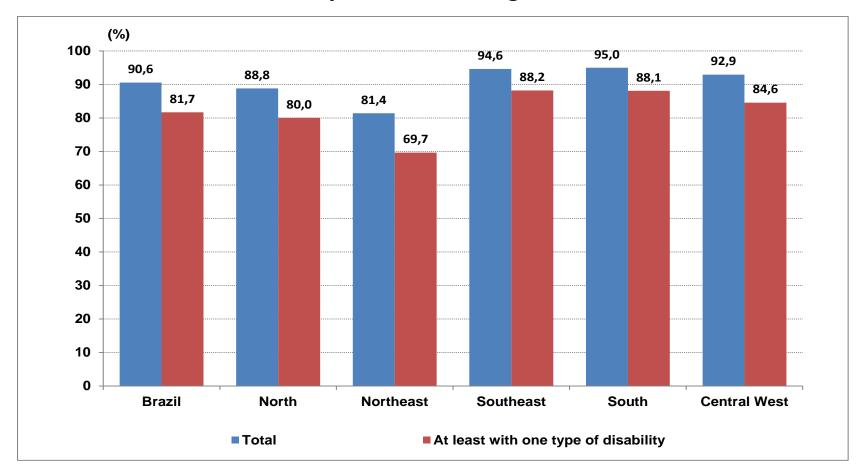
Population by sex, age groups and type of disability - Brazil - 2010

Sex and age groups i	Population (%)						
	Total (1) (2)	Type of disability					
		At least one type of disability	Seeing disability	Hearing disability	Motor disability I	Mental or intelctual	None of these disabilities (3)
Total	100,0	23,9	18,8	5,1	7,0	1,4	76,1
0 to 14 years	100,0	7,5	5,3	1,3	1,0	0,9	92,5
15 to 64 years	100,0	24,9	20,1	4,2	5,7	1,4	75,0
65 years and over	100,0	67,7	49,8	25,6	38,3	2,9	32,3
Males	100,0	21,2	16,0	5,3	5,3	1,5	78,8
0 to 14 years	100,0	7,3	4,8	1,4	1,0	1,0	92,7
15 to 64 years	100,0	22,2	17,1	4,5	4,5	1,6	77,8
65 years and over	100,0	64,6	47,3	28,2	30,9	2,8	35,4
Females	100,0	26,5	21,4	4,9	8,5	1,2	73,5
0 to 14 years	100,0	7,8	5,9	1,3	1,0	0,7	92,2
15 to 64 years	100,0	27,6	23,1	4,0	6,8	1,2	72,4
65 years and over	100,0	70,1	51,7	23,6	44,0	3,0	29,9

⁽¹⁾ People with more than one type of disability were counted only once. (2) Including people without answer to the questions on disability. (3) Excluding people with some permanent difficulty to see, hear, walk or climb stairs.

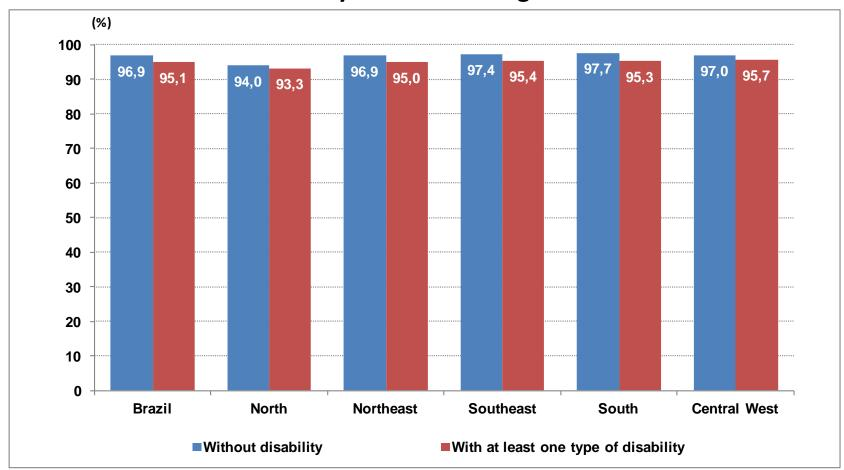


Literacy rate of people of 15 years and over, total and with at least one type of disability – Brazil and Regions - 2010



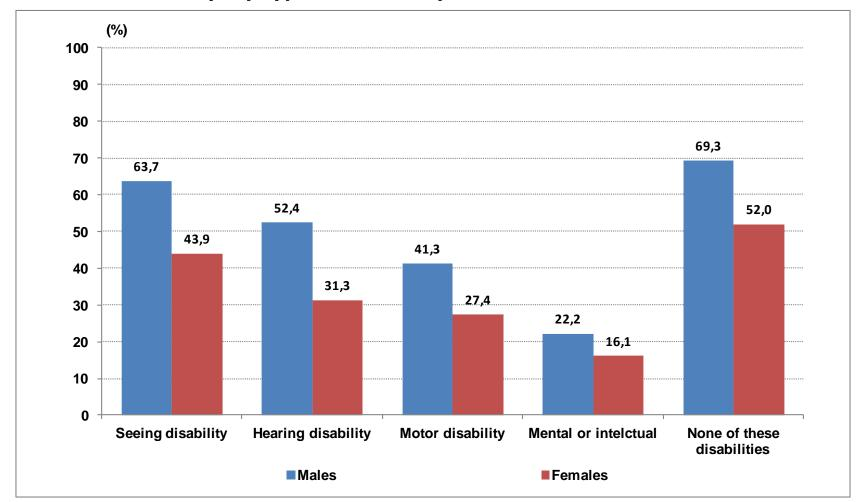


School attendance rate among children aged 6 to 14 years-old, with and without disability – Brazil and Regions - 2010





Employment rate of people aged 10 years-old and over, with and without disability, by type of disability and sex - Brazil - 2010





Thank you!

Questions?

Email me: andrea.borges@ibge.gov.br