

The harmonized Joint Pilot Tests for 2010 Census Round in Latin American Countries: an integration experience

Alicia Bercovich

Population Census Committee

IBGE, Brazil

10th Meeting of the Washington Group on Disability Statistics

Disability Statistics

Luxembourg, November 3rd – 5th, 2010



Outline

- Background
- 2010 Round Harmonized Population Censuses Project
- Joint Pilot Test on Disability
- Results and Analysis
- Final Remarks



Background

- Since 2000 Census Round planning, six Latin American countries made a joint effort to harmonize a set of common variables, their concepts, definitions and classifications. The Census methodology was also partially harmonized, from the initial phases of Census work to data dissemination.
- The Project goals were, among others, widening the cooperation between the countries in the production, use and dissemination of Census data and compiling socioeconomic statistics that would enable to make comparisons between the countries.



2010 Round Harmonized Population Censuses Project

- For the 2010 round, countries agreed on adding three new topics to be harmonized. The themes were selected based on users demand and relevance for all the participating countries: *disabled population*, *international migration* and *indigenous population*
- Argentina, Brazil, Paraguay and Uruguay already carried out several harmonized pilot tests on those topics as part of the 2010 Round Harmonized Population Censuses Project planning.



Joint Pilot Test on Disability

- The pilot test on disability was carried out at the border between Argentina, Paraguay and Brazil. The three countries tested the short set of questions proposed by the Washington Group for Disability Statistics.
- Non-participative observers representing NSO's of almost all South American countries and Mexico accompanied the fieldwork. Also experts on disability statistics from International Agencies were integrated to the observer's team.



Joint Pilot Test on Disability

- After the field work, the observers participated of an evaluation workshop to discuss their observations.
- The three countries produced reports with analogous data analyses; this allowed comparing the results among them.



Joint Pilot Test on Disability

- Instituto Nacional de Estadística y Censos INDEC, **Argentina**
- Instituto Brasileiro de Geografia e Estatistica IBGE,
 Brazil
- Dirección General de Estadística, Encuestas y Censos - DGEEC, Paraguay

Carried out in **November 2006** in the cities of Foz do Iguaçu, Puerto Iguazú and Ciudad del Este, respectively.



Joint Pilot Test on Disability Some Numbers

- The pilot test was planned based on the joint analysis of results from cognitive tests performed by the three countries during the first semester of 2006
- All South American Countries and México were **non-participant observers** of the test in the three sites (13 countries)
- Evaluation Workshop after observation (40 participants)
- 4039, 1903 and 2009 interviews in Brazil, Argentina and Paraguay respectively



Results and Analysis

- The analysis target was to test the consistency of the census questions proposed on disability, to evaluate how their interpretation may differ across diverse core domains, countries, and subpopulations.
- As the core questions proposed were very general, an extended set of questions could depict a more detailed picture of a person's level of functioning.



Results and Analysis

- To get a better sense of what responses to the core questions indicated, the extended questions were included in the core domains in order to benchmark the responses to the more general questions.
- The analysis consisted in comparing the answers to the short set of questions with the ones to the extended set, in a way that would allow to see if the core questions were good enough to identify people with disabilities in the investigated domains.



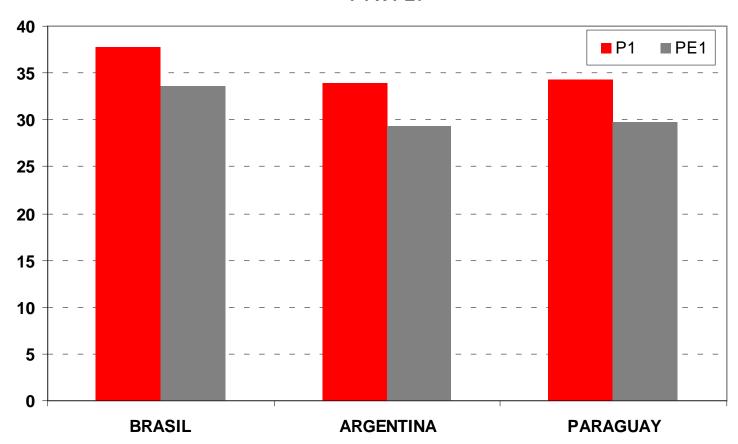
TABLE 1
NUMBER OF QUESTIONS OF THE JOINT PILOT TEST BY COUNTRY AND TOPIC
BRASIL - ARGENTINA - PARAGUAY

TOPIC	COUNTRY						
TOPIC	BRASIL	ARGENTINA	PARAGUAY				
NUMBER OF QUESTIONS	58	54	51				
DISABILITY CORE EXTENDED IBGE QUESTIONS	33 6 22 5	15 6 9	19 6 13				
HOUSING	6	14	17				
DEMOGRAPHIC CHARACTERISTIC	19	25	15				

Source: I Prova Piloto Conjunta sobre Pessoas com Deficiência, 2006.



DISABILITY PREVALENCE BRASIL- ARGENTINA - PARAGUAY P1 X PE1

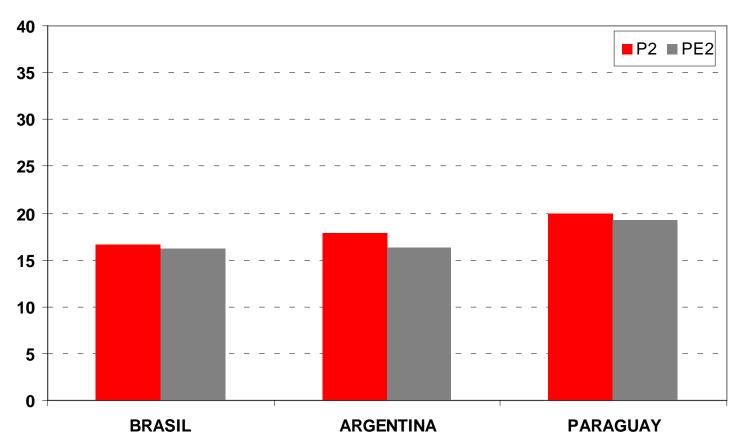




- P : prevalence as measured by the core questions
- PE: prevalence measured by the positive answers to the extended set of questions
- The numbers P1, P2 or P3 identify level of severity: P1: if response was *some difficulty*, *a lot of difficulty*, *or can't do at all*; P2: if response was *a lot of difficulty or can't do at all* and P3: if response was *can't do at all*.

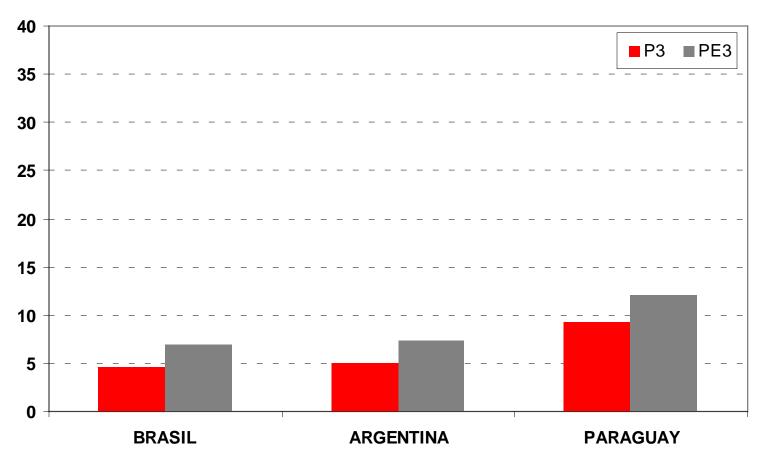


DISABILITY PREVALENCE BRASIL- ARGENTINA - PARAGUAY P2 X PE2



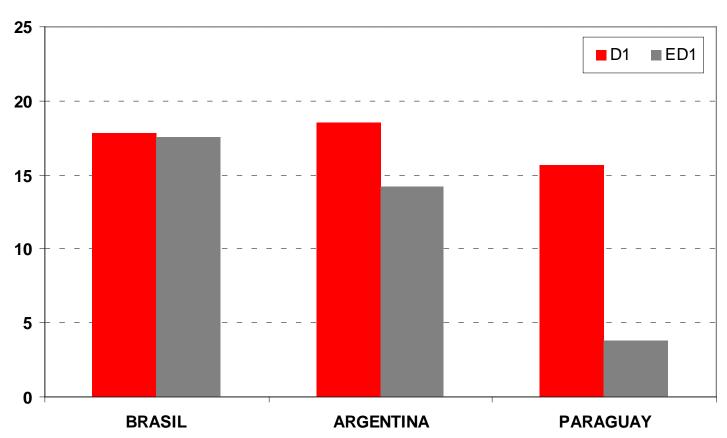


DISABILITY PREVALENCE BRASIL- ARGENTINA - PARAGUAY P3 X PE3



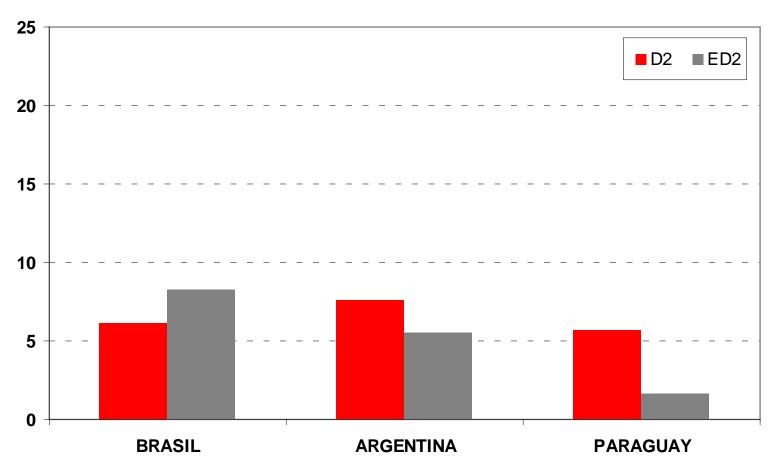


POSITIVE ANSWERS - VISION BRASIL- ARGENTINA - PARAGUAY D1 X ED1





POSITIVE ANSWERS - VISION BRASIL- ARGENTINA - PARAGUAY D2 X ED2





POSITIVE ANSWERS - VISION BRASIL- ARGENTINA - PARAGUAY D3 X ED3

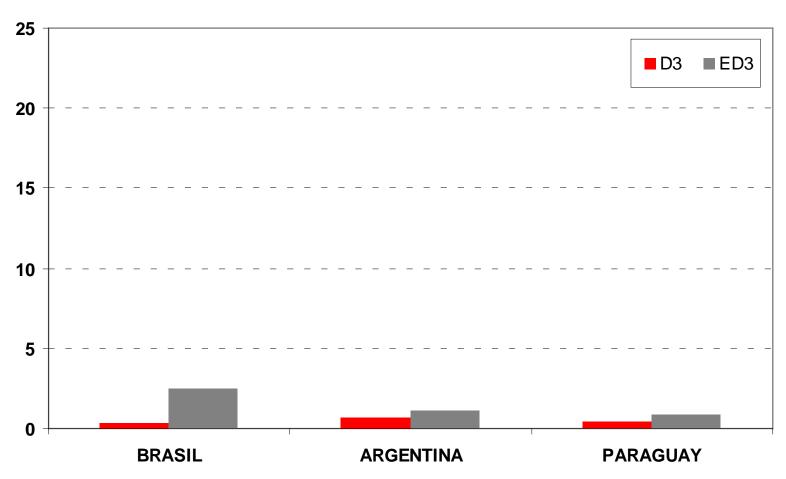




Chart 7

CORRELATION MATRIX BY COUNTRY AND DOMAIN I JOINT PILOT TEST: BRAZIL - ARGENTINA - PARAGUAY

	VISION											
CORE	EXTENDED QUESTIONS											
QUESTIONS	TIONS BRAZIL				ARGENTINA				PARAGUAY			
ED0 E	ED1	ED2	ED3	ED0	ED1	ED2	ED3	ED0	ED1	ED2	ED3	
D0	0,65	-0,65	-0,46	-0,17	0,59	-0,59	-0,45	-0,19	0,29	-0,29	-0,15	-0,03
D1	-0,65	0,65	0,46	0,17	-0,59	0,59	0,45	0,19	-0,29	0,29	0,15	0,03
D2	-0,45	0,45	0,54	0,23	-0,46	0,46	0,60	0,30	-0,14	0,14	0,15	0,05
D3	-0,01	0,01	0,03	0,05	-0,19	0,19	0,31	0,74	-0,03	0,03	0,05	0,07

Source: I Prova Piloto Conjunta sobre Deficiência, Brazil, Argentina and Paraguay, Nov. 2006.



Chart 11

CORRELATION MATRIX BY COUNTRY AND DOMAIN I JOINT PILOT TEST: BRAZIL - ARGENTINA - PARAGUAY

SELF CARE											
EXTENDED QUESTIONS											
BRASIL				ARGENTINA				PARAGUAI			
ED0	ED1	ED2	ED3	ED0	ED1	ED2	ED3	ED0	ED1	ED2	ED3
							ļ				
0,82	-0,82	-0,75	-0,66	0,61	-0,61	-0,54	-0,49	0,57	-0,57	-0,56	-0,53
-0,82	0,82	0,75	0,66	-0,61	0,61	0,54	0,49	-0,57	0,57	0,56	0,53
-0,73	0,73	0,83	0,77	-0,64	0,64	0,70	0,64	-0,58	0,58	0,63	0,62
-0,60	0,60	0,73	0,85	-0,60	0,60	0,74	0,77	-0,55	0,55	0,62	0,66
	0,82 -0,82 -0,73	ED0ED10,82-0,82-0,820,82-0,730,73	ED0ED1ED20,82-0,82-0,75-0,820,820,75-0,730,730,83	ED0ED1ED2ED30,82-0,82-0,75-0,66-0,820,820,750,66-0,730,730,830,77	BRASIL ED0 ED1 ED2 ED3 ED0 0,82 -0,82 -0,75 -0,66 0,61 -0,82 0,82 0,75 0,66 -0,61 -0,73 0,73 0,83 0,77 -0,64	EXTENDED BRASIL ARGE ED0 ED1 ED2 ED3 ED0 ED1 0,82 -0,82 -0,75 -0,66 0,61 -0,61 -0,82 0,82 0,75 0,66 -0,61 0,61 -0,73 0,73 0,83 0,77 -0,64 0,64	EXTENDED QUEST BRASIL ARGENTINA ED0 ED1 ED2 ED3 ED0 ED1 ED2 0,82 -0,82 -0,75 -0,66 0,61 -0,61 -0,54 -0,82 0,82 0,75 0,66 -0,61 0,61 0,54 -0,73 0,73 0,83 0,77 -0,64 0,64 0,70	EXTENDED QUESTIONS BRASIL ARGENTINA ED0 ED1 ED2 ED3 ED0 ED1 ED2 ED3 0,82 -0,82 -0,75 -0,66 0,61 -0,61 -0,54 -0,49 -0,82 0,82 0,75 0,66 -0,61 0,61 0,54 0,49 -0,73 0,73 0,83 0,77 -0,64 0,64 0,70 0,64	EXTENDED QUESTIONS BRASIL ARGENTINA ED0 ED1 ED2 ED3 ED0 ED1 ED2 ED3 ED0 0,82 -0,82 -0,75 -0,66 0,61 -0,61 -0,54 -0,49 0,57 -0,82 0,82 0,75 0,66 -0,61 0,61 0,54 0,49 -0,57 -0,73 0,73 0,83 0,77 -0,64 0,64 0,70 0,64 -0,58	EXTENDED QUESTIONS BRASIL ARGENTINA PARA ED0 ED1 ED2 ED3 ED0 ED1 ED2 ED3 ED0 ED1 0,82 -0,82 -0,75 -0,66 0,61 -0,61 -0,54 -0,49 0,57 -0,57 -0,82 0,82 0,75 0,66 -0,61 0,61 0,54 0,49 -0,57 0,57 -0,73 0,73 0,83 0,77 -0,64 0,64 0,70 0,64 -0,58 0,58	EXTENDED QUESTIONS BRASIL ARGENTINA PARAGUAI ED0 ED1 ED2 ED3 ED0 ED1 ED2 ED3 ED0 ED1 ED2 0,82 -0,82 -0,75 -0,66 0,61 -0,61 -0,54 -0,49 0,57 -0,57 -0,56 -0,82 0,82 0,75 0,66 -0,61 0,61 0,54 0,49 -0,57 0,57 0,56 -0,73 0,73 0,83 0,77 -0,64 0,64 0,70 0,64 -0,58 0,58 0,63

Source: I Prova Piloto Conjunta sobre Deficiência, Brazil, Argentina and Paraguay, Nov. 2006.



Final Remarks

- The analysis of the Pilot and Cognitive tests on disability helped to identify the questions to propose to be included in the Census.
- The experience of joint tests in the border was again fruitful and allowed to discover similarities and differences among the countries, even when the same questions were applied in the field.



Final Remarks

• This harmonization strategy stimulated horizontal cooperation, solidarity between participants and an interchange of knowledge and experiences that had not been foreseen in the design of the original project.



Thank you!