2018 Mortality Statistics Released

- Released on January 30, 2020
- Reports released in conjunction with data files life expectancy, drug overdose, and maternal mortality
- First release of a maternal mortality rate in over 10 years
 - Communications Strategy developed for the release of these data
 - New website, visual abstracts, early notice to key stakeholders, blast emails on release, webinar for partners, the public
 - Briefings for HHS, Congress, Media

Life Expectancy at Birth, by sex

Year	Total	Male	Female
2010	78.7	76.2	81.0
2011	78.7	76.3	81.1
2012	78.8	76.4	81.2
2013	78.8	76.4	81.2
2014	78.9	76.5	81.3
2015	78.7	76.3	81.1
2016	78.7	76.2	81.1
2017	78.6	76.1	81.1
2018*	78.7	76.2	81.2

*The increase in life expectancy has been driven in part by the decrease in "unintentional injuries," which includes drug overdose deaths.

NCHS NCHS HAS RESUMED ANNUAL PUBLICATION OF National Center In Ficial MATERNAL MORTALITY STATISTICS



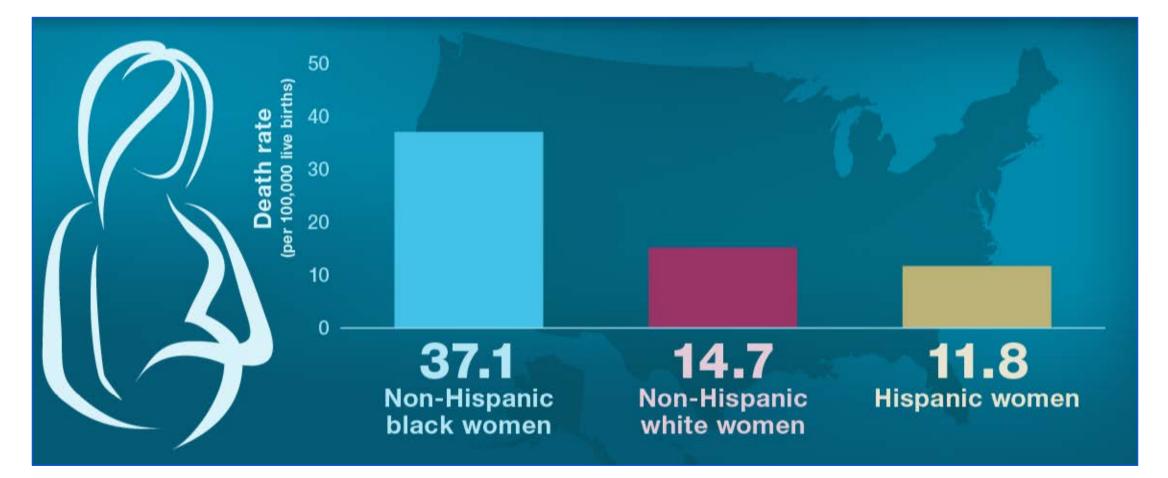
SOURCE: National Center for Health Statistics. National Vital Statistics System. For more information, visit https://www.cdc.gov/nchs/maternal-mortality/.



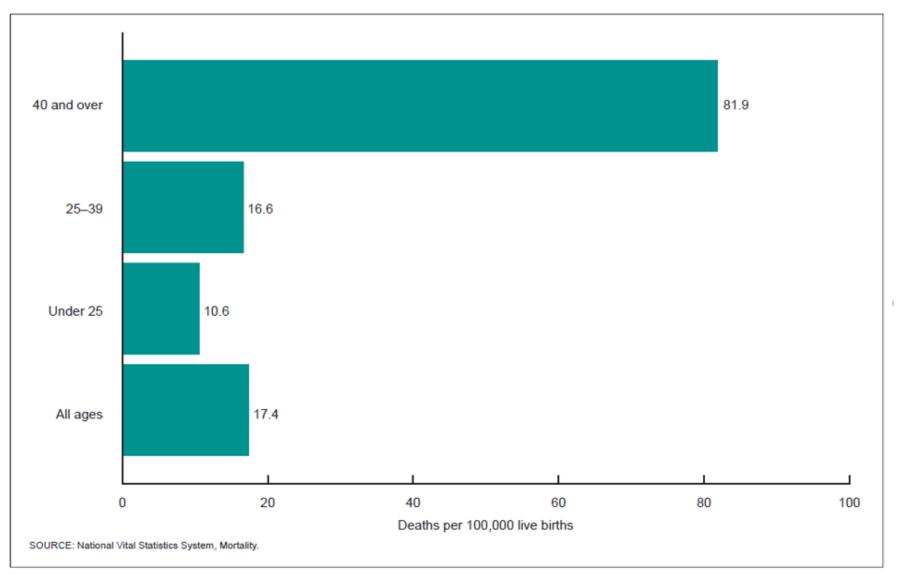
National Maternal Mortality Rate for 2018



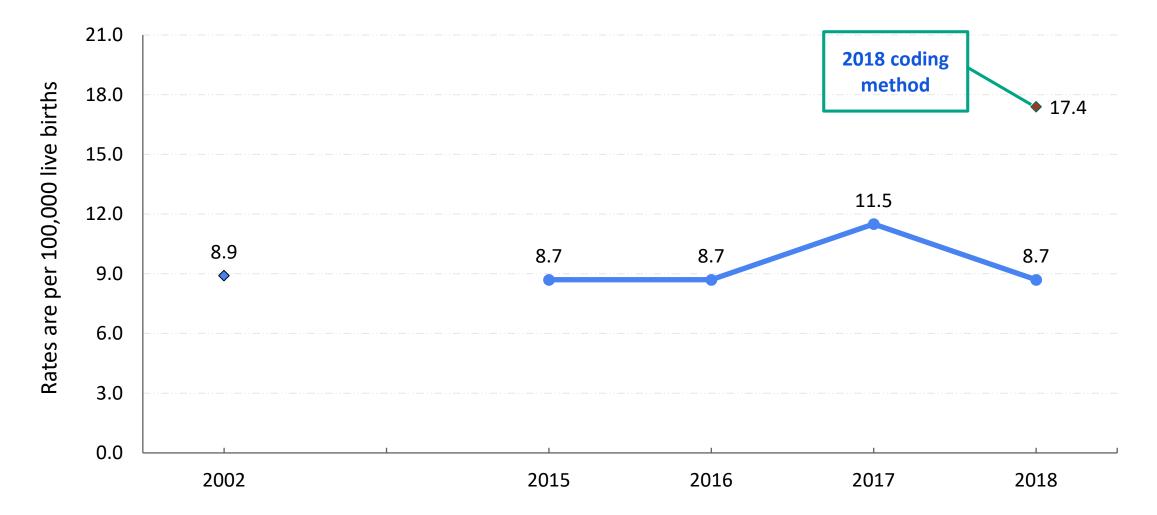
2018 Race Differences for Maternal Mortality



2018 Age Differences for Maternal Mortality



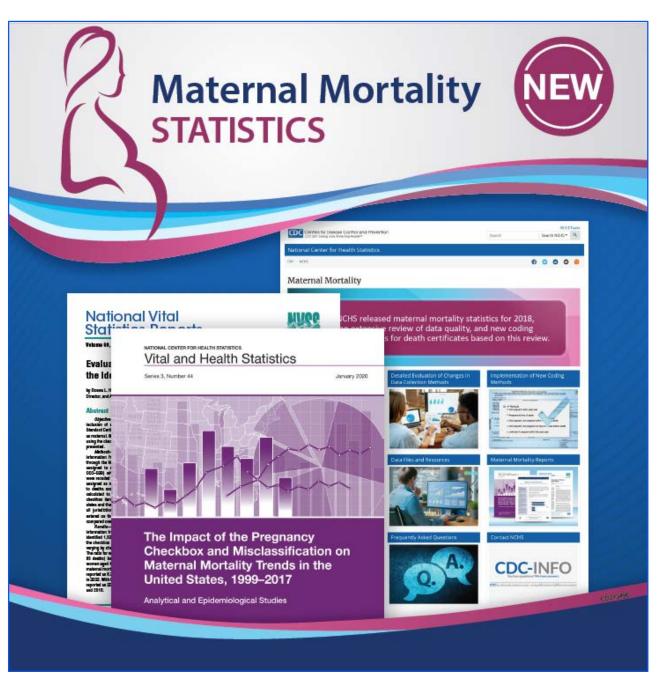
Maternal Mortality Rates without the Pregnancy Checkbox



Results of Maternal Mortality Release Strategy

- Over 1,000 attended NCHS briefings
- Over 750 people attended the webinar
- Dedicated website drew 4,000 visitors on release date
- Significant increase in social media traffic
- NCHS visual abstracts widely used by others
- Significant media uptake
- Bottom line: people understood what we were saying

Maternal Mortality Reports and Products



https://www.cdc.gov/nchs/maternal-mortality/index.htm