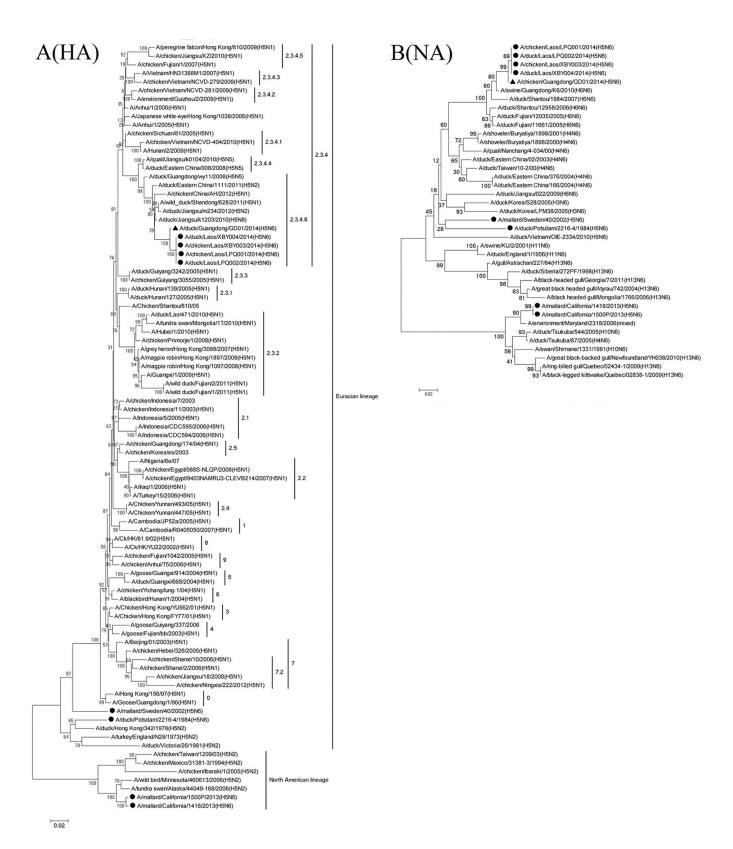
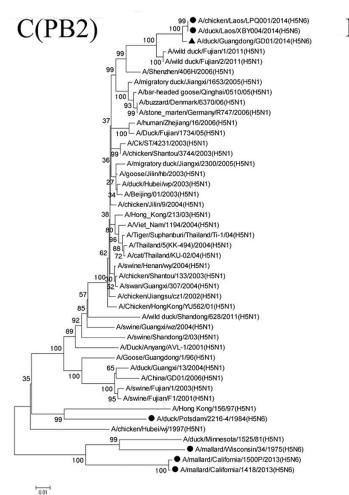
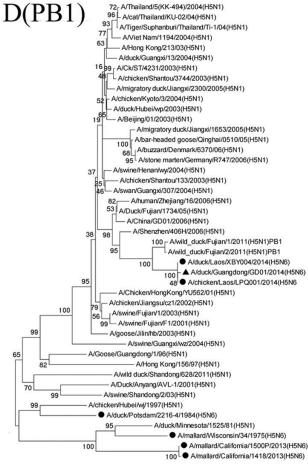
Influenza A(H5N6) Virus Reassortant, Southern China, 2014

Technical Appendix

Technical Appendix Figure (following pages). Phylogenetic relationship of genes of A/duck/Guangdong/GD01/2014 (H5N6), a novel virus isolated from ducks in Guangdong Province in southern China during March 2014, compared with reference strains from GenBank. Phylogenetic relationship of specific genes are shown by panel: A) HA, hemagglutinin; B) NA, neuraminidase; C) PB2, polybasic protein 2; D) PB1, polybasic protein 1; E) PA, polymerase acidic protein; F) NP, nucleocapsid protein; G) M, matrix protein; H) NS, nonstructural protein. Triangles indicate the virus characterized in this study. Circles indicate other H5N6 viruses available in GenBank. The tree was constructed by using the neighbor-joining method of MEGA5.05 (www.megasoftware.net/) with 1,000 bootstrap replicates.







0.005

